

PathHunter® CHO-K1 GPR173 β-Arrestin Orphan GPCR Cell Line

Catalog Number: 93-0380C2A Lot Number: See Vial

2 vials, 1 x 10⁶ cells per vial in 1 mL mL Contents:

Background

PathHunter β-Arrestin Orphan GPCR cell lines are engineered to co-express the ProLink™ (PK) tagged GPCR and the Enzyme Acceptor (EA) tagged β-Arrestin. Activation of the GPCR-PK induces β-Arrestin-EA recruitment, forcing complementation of the two β-galactosidase enzyme fragments (EA and PK). The resulting functional enzyme hydrolyzes substrate to generate a chemiluminescent signal.

Product Information

GPR173 Target GPCR:

Description: G-protein coupled receptor 173

Receptor Family: Class A Orphan

Accession Number: NM 018969

GPCR Species: Human

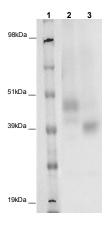
β-Arrestin Isoform: β-Arrestin-2

ProLink™ Tag: PK1

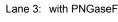
Cell Type: CHO-K1

Storage: Short term (<24 h): Store at -80°C; Long term (>24 h): Store in vapor phase of liquid nitrogen.

Functional Performance



Lane 1: MW Markers Lane 2: no PNGase F



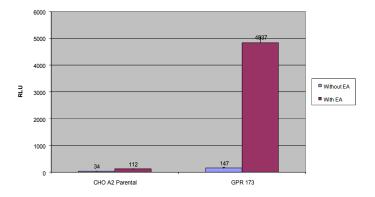


Figure 1. Cell lysates prepared from PathHunter β-Arrestin Orphan GPCR cell lines were treated with PNGase F (Glyko; Cat. #GKE-5003), run on a SDS-PAGE gel and analyzed. Untreated lane resolves a band of appropriate size corresponding to GPCR-PK fusion protein and the PNGase F treated lane resolves a deglycosylated band indicative of proper expression and folding of GPCR protein.

Figure 2. PathHunter β -Arrestin Orphan GPCR cells were analyzed for basal activity as well as GPCR-ProLink[™] expression by comparing the ratio of signal between untreated cells and cells treated with saturating amounts of exogenous EA, using ProLink™ Detection Kit (DrX: 92-0006). Signal from complementation of ProLink™ and EA fragments correlates to the amount of GPCR-PK expression in the cell line.



Passage Stability

This cell line has been confirmed to be stable through 10 passages with no significant change in GPCR-PK expression level.

Mycoplasma Testing

This lot was tested and found to be free of mycoplasma contamination. Data available upon request.

Required Materials

The following additional materials are required but not provided:

| Product Use* | Product Description | Catalog Number |
|-----------------|--|----------------|
| Detection | PathHunter [®] Detection Kit | 93-0001 |
| Cell Culture | AssayComplete™ Cell Culture Kit-107 | 92-3107G |
| Cell Plating | AssayComplete™ Cell Plating 1 Reagent | 93-0563R1A |
| Cell Detachment | AssayComplete™ Cell Detachment Reagent | 92-0009 |
| Cell Thawing | AssayComplete™ Thawing Reagent T2 | 92-4102TR |
| Cell Freezing | AssayComplete™ Freezing Reagent F2 | 92-5102FR |

^{*}Please inquire about our cell line-specific AssayComplete Starter Packs to get you started with your cell culture needs.

Required Antibiotics

| Antibiotic Name | Concentration (µg/mL) | Catalog Number |
|-----------------------------|-----------------------|----------------|
| AssayComplete™ Puromycin | Not Applicable | Not Applicable |
| AssayComplete™ Hygromycin B | 300 | 92-0029 |
| AssayComplete™ G418 | 800 | 92-0030 |

For order placement or technical support, please call 1.866.448.4864 (North America) or +44.121.260.6142 (Europe) or e-mail info@discoverx.com. For additional information, please visit discoverx.com.



Limited Use License Agreement

These products may be covered by issued US and/or foreign patents, patent application and subject to Limited Use Label License.

Please visit discoverx.com/license for a list of products that are governed by limited use label license terms and relevant patent and trademark information.